Journal of Zhejiang University-SCIENCE B (Biomedicine & Biotechnology) ISSN 1673-1581 (Print); ISSN 1862-1783 (Online) www.zju.edu.cn/jzus; www.springerlink.com E-mail: jzus@zju.edu.cn



Effects of the duration of expressions on the recognition of microexpressions^{*}

Xun-bing SHEN, Qi WU, Xiao-lan FU^{†‡}

(State Key Laboratory of Brain and Cognitive Science, Institute of Psychology, Chinese Academy of Sciences, Beijing 100101, China) [†]E-mail: fuxl@psych.ac.cn

Received Mar. 2, 2011; Revision accepted Aug. 29, 2011; Crosschecked Feb. 6, 2012

Abstract: Objective: The purpose of this study was to investigate the effects of the duration of expressions on the recognition of microexpressions, which are closely related to deception. Methods: In two experiments, participants were briefly (from 20 to 300 ms) shown one of six basic expressions and then were asked to identify the expression. Results: The results showed that the participants' performance in recognition of microexpressions increased with the duration of the expressions, reaching a turning point at 200 ms before levelling off. The results also indicated that practice could improve the participants' performance. Conclusions: The results of this study suggest that the proper upper limit of the duration of microexpressions might be around 1/5 of a second and confirmed that the ability to recognize microexpressions can be enhanced with practice.

Key words:Duration of expressions, Microexpressions, Microexpression training tool (METT)doi:10.1631/jzus.B1100063Document code: ACLC number: R-055; B842

1 Introduction

During interpersonal communication, it is important to be aware of others' emotions (Matsumoto *et al.*, 2000; Ekman, 2003b). As a Chinese saying goes, "Look at the weather when you step out; look at men's faces when you step in." However, not everyone shows their feelings on their faces. Some individuals may suppress true emotion and express a false facial expression. There are also some situations in which social norms force people to conceal, mask, or inhibit true feelings in ways depending on politeness, context, culture or their status (Ekman, 1972). Fortunately, the suppressed expressions can be expressed subconsciously in the form of microexpressions and therefore can be detected by a skilled observer (Ekman and Friesen, 1969; Ekman, 2009).

A microexpression is a brief and subtle facial movement which usually lasts for from 1/25 to 1/5 of a second revealing an emotion a person is trying to conceal (Ekman and Friesen, 1969; Ekman, 2001; 2003b). It expresses one of the six universal emotions: disgust, anger, fear, sadness, happiness, and surprise. This kind of facial expression usually occurs in high stake situations, where people have something valuable to gain or lose (Ekman et al., 1992). According to Ekman et al. (1992), a microexpression is considered to reflect a human's real intent, especially one of a hostile nature. A microexpression, therefore, can be an essential behavioral clue for lie detection and can be employed as a means of detecting a dangerous demeanor (Metzinger, 2006; Schubert, 2006; Weinberger, 2010). Some extreme actions like terrorist attacks around the world necessitate the use of various technologies to detect dangerous individuals and prevent such actions. Analysis of microexpressions was found to be a suitable approach (Weinberger, 2010).

221

[‡] Corresponding author

^{*} Project partially supported by the National Basic Research Program (973) of China (No. 2011CB302201) and the National Natural Science Foundation of China (No. 61075042)

[©] Zhejiang University and Springer-Verlag Berlin Heidelberg 2012

Haggard and Isaacs (1966) first discovered microexpressions which they termed "micromomentary" expressions, and Paul EKMAN then formally named them microexpressions (Ekman and Friesen, 1969; Ekman, 2003a). Today, there are two main research groups in this field: one led by Paul EKMAN and including Mark G. FRANK and Maureen O'SULLIVAN, and another led by Porter (Porter and ten Brinke, 2008). Although few peer-reviewed studies about microexpressions have been published (Porter and ten Brinke, 2008; Vrij *et al.*, 2010; Matsumoto and Hwang, 2011), applications of microexpressions seem to be booming in the USA (Hoffman, 2008; Mervis, 2009).

A microexpression and a macroexpression differ only in their duration (Ekman and Friesen, 1969; Ekman, 2001). However, there have been at least six estimates of the duration of a microexpression: (1) "A micro expression flashes on and off the face in less than one-quarter of a second" (Ekman, 2001); (2) "Microexpressions (that last 1/3 sec. or less)" (Ekman and Rosenberg, 2005); (3) "They last for less than half a second" (Frank et al., 2009); "Microexpressions are extremely quick facial expressions of emotion that appear on the face for less than 1/2 a s" (Matsumoto and Hwang, 2011); (4) "Microexpressions (1/25–1/5 of a second)" (Porter and ten Brinke, 2008), and "perhaps expressions last well under a second-perhaps 1/5 to 1/25 of a second" (Ekman and Friesen, 1975); (5) "The duration of a microexpression is from 1/3 to 1/25 seconds" (Polikovsky et al., 2010); (6) "Participants were shown images for durations in the range of microexpressions (15 ms and 30 ms)" (Clark et al., 2008). Thus, there is a lack of consensus about the time range of the duration of a microexpression. The difference in duration might not be large, but for a fleeting thing like a microexpression, the difference should be taken into account. Therefore, the appropriate upper and lower limits of duration of microexpressions should be clarified. For this purpose, we can ask participants in a study to distinguish between microexpressions and macroexpressions, which differ only in terms of duration (the former are short; the latter are long). Supposing that the accuracy of recognizing a microexpression is equal to that of recognizing a macroexpression of longer duration, for the participants there should be no difference between microexpressions and macroexpressions even when they are of different durations (for example, they may think that 1 s happiness is the same as 3 s happiness). Then why bother to use a different name for the same thing (i.e., why not call the happiness of 1 s and 3 s the same macroexpression)? We can use the duration at and beyond which the accuracy of recognition of a microexpression is not significantly different from that of a macroexpression as the critical time point to distinguish a microexpression from a macroexpression, and this duration can be regarded as a proper upper limit of duration of microexpressions.

Based on the hypothesis of level of processing (Craik and Lockhart, 1972), we can say that the longer is the duration of expression, the deeper is the processing, and therefore the higher is the accuracy of recognition. Thus, according to this hypothesis and the analysis above, for microexpressions of different durations, there should be a turning point after which there will be no significant difference between the recognition accuracy of a microexpression and a macroexpression (where the level of processing for a microexpression is not different from that of a macroexpression). Thus, after that time point, there will be a plateau phase of recognition accuracy in which it would be meaningless to differentiate microexpressions from macroexpressions. Therefore, we take this point as an upper limit for microexpressions. The lower limit of duration of microexpressions should be determined by physiological constraints (how fast the facial muscles can make a complete expression) and the threshold of conscious perception (how long an expression must last for people to consciously perceive it).

Ekman and Friesen (1974) developed a test called the brief affect recognition test (BART), in which one of the six emotions (happiness, disgust, anger, fear, surprise, and sadness) was presented for 1/100th to 1/25th of a second (it was processed subconsciously). In the present study, we employed this paradigm, which we called the BART condition, to measure a person's ability to recognize brief expressions. According to Matsumoto *et al.* (2000), this test has the drawback of producing afterimages that affect judgments and reduce the ecological validity of the test (it is unlike real life because there are no preceding or following expressions). In 2003, Ekman (2003c) published a microexpression training tool (METT), in which he eliminated these defects by inserting an expression between two neutral expressions. We also employed this paradigm, which we called the METT paradigm.

To our knowledge, there has been no empirical research that compares the two paradigms. We think that there should be an empirical test to find out whether they differ significantly. If participants respond identically to the two paradigms (e.g., in terms of the accuracy of recognition), then there is no need to add two neutral images. However, if they respond differently, then it would be important to find out whether the responses differ at all levels of duration of microexpressions or only at shorter levels of duration. And if the latter was the case, then it would be important to determine how short a duration is required to cause a difference in response. In addition, Warren et al. (2009) noted that there has been no valid study of the METT. Thus, it is necessary to validate the METT paradigm and compare it with a good reliability and validity test such as BART, which can be used as a valid criterion for evaluating METT. Therefore, we employed the two paradigms in our study. However, the main aims of this study were to investigate the effect of the duration of expressions on the recognition ability of fleeting expressions (microexpressions) and to determine a proper upper limit of the duration of microexpressions.

2 Experiment 1

To find out how the duration of expressions may affect the recognition of microexpressions, we conducted an experiment in which the duration of exposure to expression pictures was 40, 120, 200, or 300 ms. We employed the two paradigms mentioned above.

2.1 Materials and methods

2.1.1 Participants

Eleven healthy university students (seven females, four males, mean age 23.55 years, standard deviation (SD) 1.75 years) attended the experiment and received 20 CNY for their participation. All the participants reported normal or corrected-to-normal vision. None was aware of the purpose of the experiment.

2.1.2 Materials and procedure

A Lenovo computer with a 17-inch cathode-ray tube (CRT) monitor running at a refresh rate of 85 Hz and the software package E-Prime (version 1.1) were used for stimuli presentation and data collection.

The target stimuli were pictures of six basic expressions posed by two human models which were selected from the DFAT-504 database (Kanade et al., 2000) and trimmed to 192 pixels×220 pixels. All stimuli were presented on a uniform silver gray background, which remained silver gray throughout the experiment. Before the formal experiment, there were two practice runs. Each run contained six pictures of facial expressions including happiness, disgust, anger, fear, sadness, and surprise. Each picture was presented on the screen for 2 s. Participants were asked to identify each expression by selecting from among the six emotional labels. After giving their answers, participants were given feedback to inform them of the correct answer or to confirm a correct answer. At the end of each practice run, the program reported the total accuracy rate. The program would not continue until the accuracy rate of recognition of microexpressions reached 100%.

Errors made by the participants had two sources: first, that the participants did not recognize the expression shown in the picture, or second, that they did not fully process the pictures during the brief exposure time. The practice runs eliminated the first possibility. After recognition practice, two experimental conditions (the BART and METT paradigm conditions) were tested.

In the BART condition, a "+" as the fixation appeared at the center of the computer monitor screen for 1 s; then one of the six basic expressions was presented in the center of the screen for 40, 120, 200, or 300 ms. Participants were asked to select one of the six emotional labels using a mouse. Under the condition of the METT paradigm, a neutral expression was first presented in the center of the screen for 2 s. Then one of the six basic expressions flashed briefly for 40, 120, 200, or 300 ms. Exposures of from 40 to 200 ms are deemed to be microexpressions (Ekman, 2003b; 2009). Finally, the neutral expression was presented for another 2 s. At the end of the presentation the participants had to identify the fleeting expression by selecting one of the six emotional labels. After the practice runs involving recognizing the two models' expressions, twelve trials were run without feedback on accuracy to familiarize the participants with the formal experimental procedures. Then, the formal experiments were run with the two conditions (BART and METT, blocked). No feedback was given during each formal experiment. Each of the two formal experimental blocks consisted of 384 trials (4 durations×2 models×6 basic emotions×8 replicates).

2.2 Results

A 2 conditions (BART and METT paradigm)×4 durations (40, 120, 200, and 300 ms)×6 expressions (disgust, anger, fear, sadness, happiness, and surprise) repeated measures analysis of variance (ANOVA) was conducted with the participants' accuracy score (%) entered as the dependent variable.

The mean accuracies of the two conditions are shown in Fig. 1. The main effect of condition was not significant [F(1, 10)=0.962, P=0.350, $\eta_p^2 =0.088$]. There was a significant main effect for duration [F(3,30)=109.027, P<0.001, η_p^2 =0.916]. The main effect of expression type was also significant [F(5, 50)=8.698, P<0.001, $\eta_{\rm p}^2$ =0.465]. The interactions of condition and duration, and duration and expression type were significant [F(3, 30)=18.795, P<0.001, η_p^2 =0.653; $F(15, 150)=2.076, P=0.014, \eta_p^2=0.172$]. All other effects were not significant. The accuracy of recognition of expressions increased as the duration increased and the curve leveled off after a duration of 200 ms (Fig. 1). A post-hoc pairwise comparison of the four levels of duration showed that the participants' performance showed no significant difference only between the durations of 200 and 300 ms (P=0.444; all other P<0.01). Furthermore, we tested the effect of condition separately at each duration level to find out the difference between the two conditions. The only significant effect was found at 40 ms duration (P=0.006, all other P>0.684).

To investigate the degree to which the participants could recognize the six expressions, a confusion matrix of recognition of the six expressions was calculated (Table 1), which collapsed across the conditions of BART and METT. For the purpose of exploring the accuracy of each expression at each of the four levels of duration, the detailed accuracy data are given in Table 2.

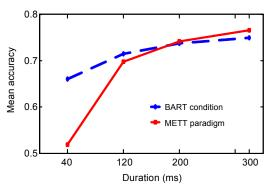


Fig. 1 Mean accuracy for the BART condition and METT paradigm as a function of duration Chance performance is 16.7% (1/6)

Table 1 Confusion matrix of the recognition of microex-pressions in Experiment 1

Expression	Mean answer rate (%)									
Expression	Happiness	Disgust	ist Anger Fear Surprise Sadne 1.3 7.7 3.3 1.8 * 21.4 8.4 4.2 19.0 63.8* 2.9 1.1 9.6 4.0 57.0* 7.3 5.8	Sadness						
Happiness	86.8*	2.1	1.3	7.7	3.3	1.8				
Disgust	2.7	69.9 [*]	21.4	8.4	4.2	19.0				
Anger	1.1	13.4	63.8*	2.9	1.1	9.6				
Fear	3.6	6.1	4.0	57.0 [*]	7.3	5.8				
Surprise	5.0	2.8	2.9	13.2	82.7^{*}	5.5				
Sadness	0.8	5.8	6.5	10.8	1.4	58.2*				

* The number in the diagonal line is the mean accuracy rate of recognition of each expression which collapsed across the conditions of BART and METT

In Table 1, the accuracy of recognition of expressions of each participant was computed by calculating the ratio of the cases in which one facial expression was classified correctly as one of the six expressions and the total number of classifications for that facial expression. Then, the accuracy rates of all participants were averaged to gain the mean accuracy for each expression. For instance, in this experiment the number of times that one participant labeled the facial expression 'happiness' correctly (122) was divided by the total number of classifications for that facial expression (128). So, the recognition accuracy for happiness for this participant was 95.3%, and so on. Finally, the accuracy rates of all participants were averaged to give the mean accuracy of 86.8% for 'happiness' in Experiment 1. The percentages in the diagonal line are the mean accuracies of recognition for each expression across the two conditions.

	Accuracy of recognition (%)											
Expression	BART						METT paradigm					
	40 ms	120 ms	200 ms	300 ms	Average*	40 ms	120 ms	200 ms	300 ms	Average*		
Happiness	89.3	89.3	93.8	94.9	91.8	69.4	80.9	85.9	91.5	81.9		
Disgust	64.8	72.7	72.9	71.6	70.5	57.5	75.1	74.0	71.1	69.4		
Anger	60.9	62.0	69.9	67.1	65.0	35.3	64.9	76.3	74.5	62.8		
Fear	43.3	55.2	58.2	55.2	53.0	44.0	64.5	67.2	69.5	61.3		
Surprise	83.6	85.9	87.1	92.8	87.4	60.3	78.5	85.9	88.1	78.2		
Sadness	54.1	63.8	60.4	68.2	61.6	45.0	54.7	55.8	64.8	55.1		
Average*	66.0	71.5	73.7	75.0		51.9	69.8	74.2	76.6			

Table 2 Accuracy of recognition of each expression under two conditions (BART and METT paradigm) in Experiment 1

* The average numbers are recognition accuracy scores which are averaged by durations (columns) or expressions (rows)

2.3 Discussion

This experiment investigated the effects of the duration of expressions on the recognition of microexpressions. In contrast to general "macroexpressions", the participants' performance was impaired by the short duration of the microexpressions. As their performance showed no significant difference only after durations of 200 and 300 ms, the duration of 200 ms appeared to be a critical turning point in defining microexpressions.

The participants showed confusion between anger and disgust, fear and surprise, and sadness and disgust (Table 1). Happiness was rarely mistaken for other expressions and therefore was the easiest expression to recognize, while anger and fear were distinguished relatively poorly (Tables 1 and 2).

3 Experiment 2

Ekman (2009) reported that if people had as little as 40 min of microexpression training, they could, on average, improve their performance from about 30% to 40% from the pretest to the posttest in an METT test. In Experiment 2, to test the effects of practice and to find out whether people would still be able to identify microexpressions when the presentation duration was below the lower limit of the duration of microexpressions as defined by Ekman and Friesen (1975), the participants were required to achieve 100% accuracy in two consecutive runs during a practice session to ensure intensive practice and recognition of expressions presented for 20 ms. Moreover, the experiment aimed to further test the effects of the duration of expressions on the performance of recognition of microexpressions and to find the proper upper limit of microexpressions. Eight levels of duration (20, 40, 80, 120, 160, 200, 240, and 280 ms) were employed in this experiment.

3.1 Materials and methods

3.1.1 Participants

Another twelve healthy university students attended the experiments and each received 20 CNY for their participation. Participants (eight females, four males) had a mean age of 22.67 years (SD=3.03 years). All the participants reported normal or corrected-tonormal vision. None reported being aware of the purpose of the experiment.

3.1.2 Materials and procedure

The materials and the procedures were similar to those used in Experiment 1, except for the following changes. Two different models' (one male and one female) six basic expressions were used and the practice of expression recognition did not cease until participants had correctly identified all six basic expressions in two consecutive runs (once classification accuracy reached 100%, the program did not proceed to the next run immediately but repeated the previous run to eliminate the possibility of a correct guess). In addition, to make the practice more intensive, a block of mixed recognition practice was added, in which the two models' expressions were mixed. Only when the participants had achieved 100% recognition of the model's six expressions in two successive runs would the program advance. In both the BART and METT paradigm conditions, the levels of duration of the six basic expressions were changed to eight levels: 20, 40, 80, 120, 160, 200, 240, and 280 ms.

3.2 Results

The mean accuracies of the two conditions are shown in Fig. 2 and Table 3. A 2 conditions×8 durations×6 expressions repeated measures ANOVA was used to analyze the data. Each of the factors and the combination of factors had significant effects. There were significant main effects for condition, duration, and expression type [F(1, 11)=51.932, P<0.001, η_{p}^{2} =0.825; *F*(7, 77)=104.416, *P*<0.001, η_{p}^{2} =0.905; $F(5, 55)=13.022, P<0.001, \eta_p^2=0.542]$. The interactions between condition and duration, condition and expression type, duration and expression type, and the second-order interaction were also significant [F(7,77)=69.679, P<0.001, η_p^2 =0.864; F(5, 55)=4.578, $P=0.001, \eta_p^2 = 0.294; F(35, 385)=4.358, P<0.001,$ $\eta_{\rm p}^2 = 0.284$; F(35, 385)=3.224, P<0.001, $\eta_{\rm p}^2 = 0.227$]. The method of pairwise comparisons was used for the

eight levels of duration. The results indicated that there were no significant differences between pairs of levels of duration after 160 ms (including 160 ms, all P>0.455). Furthermore, the simple effect analysis for the effect of duration in the BART condition showed that there were only two significant effects for pairs of 20 and 240 ms (P=0.024), and 40 and 240 ms (P=0.003). An analysis of simple effects of duration in the condition of the METT paradigm revealed no significant differences in pairs of duration after 120 ms (all P>0.147). A simple effect analysis was also employed to investigate the effect of condition within each level of duration. There were significant simple effects before 160 ms (all P<0.02), and no significant differences at 200, 240, or 280 ms (all P>0.139). The two curves (BART and METT) were almost superimposed at 200, 240, and 280 ms (Fig. 2).

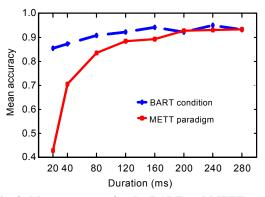


Fig. 2 Mean accuracy for the BART and METT paradigm conditions across durations Chance performance is 16.7% (1/6)

Table 3 Accuracy o	f recognition of eac	h expression under tv	vo conditions (BART	and METT	paradigm) in Exp	eriment 2

Emmanian	Accuracy of recognition (%)										
Expression	20 ms	40 ms	80 ms	120 ms	160 ms	200 ms	240 ms	280 ms	Average*		
BART											
Happiness	98.0	98.0	97.9	99.0	99.0	96.0	100.0	98.0	98.2		
Disgust	85.6	93.8	97.9	92.8	97.0	96.9	95.0	95.0	94.3		
Anger	73.1	69.9	80.4	85.7	86.6	83.4	86.6	84.6	81.3		
Fear	74.1	82.6	82.5	87.7	88.8	86.6	96.0	88.7	85.9		
Surprise	99.0	98.0	98.0	96.9	98.0	99.0	100.0	99.0	98.5		
Sadness	82.5	81.3	87.8	90.8	95.8	90.8	92.8	93.9	89.5		
Average*	85.4	87.3	90.8	92.2	94.2	92.1	95.1	93.2			
METT paradigm											
Happiness	28.3	66.9	86.7	90.8	91.8	96.9	98.0	100.0	82.4		
Disgust	43.0	73.3	91.8	97.0	92.8	97.0	96.9	97.0	86.1		
Anger	47.2	49.2	61.7	74.2	75.1	80.3	82.4	79.3	68.7		
Fear	20.0	79.5	93.9	91.8	91.8	95.9	95.5	98.0	83.3		
Surprise	79.3	99.0	99.0	100.0	99.0	100.0	98.9	100.0	96.9		
Sadness	38.7	55.4	68.0	76.3	84.7	86.6	84.4	85.6	72.5		
Average*	42.7	70.5	83.5	88.3	89.2	92.8	92.7	93.3			

* The average numbers are recognition accuracy scores which are averaged across durations (columns) or expressions (rows)

To explore the effects of practice, we compared the results from the two conditions in Experiments 1 and 2 (Fig. 3). Under the condition of the METT paradigm, the accuracy rates for the levels of 20 ms (Experiment 2) and 40 ms (Experiments 1 and 2) were compared with the accuracy expected by chance, which was 1/6 (if the participants did not recognize anything, they would by chance obtain the correct answer one in six times simply by guessing one of the six expressions). An independent sample *t*-test was employed to calculate the values of t for the difference between the means for each of the three accuracy levels and the accuracy expected by chance. The results showed all the comparisons were significant [t(11)=8.349, P<0.001; t(10)=5.022, P=0.001; t(11)=20.638, P<0.001].

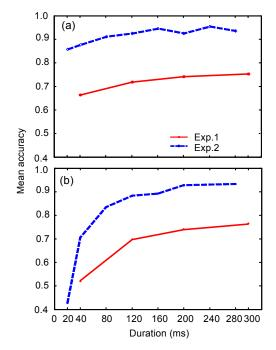


Fig. 3 Accuracy of recognition of microexpressions as a function of the duration of expressions in Experiments 1 and 2 under the two corresponding conditions (a) BART condition; (b) METT paradigm condition

3.3 Discussion

Again, the duration of expressions had significant effects on the recognition of microexpressions. Furthermore, the participants' performance improved with practice (Fig. 3). However, the increasing trends did not differ between the conditions of the two experiments. The results also showed that, with considerable practice, participants could identify microexpressions even when the duration of expressions was below the lower limit of microexpressions as defined by Ekman (40 ms). The results suggest that the perception of human facial expression information is very fast and can be tuned by experience. The pattern of recognition accuracy found in this experiment was similar to that found by Matsumoto *et al.* (2000). However, the accuracy of participants in our study was much higher, perhaps because we employed fewer models (two). In general, the expression of surprise was the easiest to recognize, followed by that of happiness. Fear was the most difficult expression to recognize. These results were similar to those of McAndrew (1986).

It could be argued that our experiments employed pictures of small size which resulted in poor performance in recognizing the expressions. However, there is evidence to suggest that image size does not affect the recognition of expressions (Ekman *et al.*, 1979).

4 General discussion

We explored mainly the upper limit of duration of microexpressions. In both experiments, the duration of the expressions affected the recognition of the microexpressions. Training in recognizing expressions also played an important role in the identification of the microexpressions. The results indicated that there was a turning point at 200 ms in Experiment 1 and at 160 ms in Experiment 2, suggesting that the critical time point differentiating microexpressions from macroexpressions was about 200 ms and most likely less than 200 ms.

The results showed that there was a large difference in the accuracy of recognition of microexpressions between the conditions of BART and METT, particularly at short durations (40 ms in Experiment 1 and less than 160 ms in Experiment 2). The reason may lie in the neutral image under the condition of METT, which played the role of a mask, preventing the fleeting expression from remaining on the retina. Thus, for a short duration, the processing of microexpressions could be more impaired by a mask (the neutral images) under the condition of METT paradigm, compared to the condition of BART without a mask. With an increase in duration, the effects of afterimage of a brief expression may decrease (Breitmeyer and Ogmen, 2006) and the information of the microexpression may already be transferred to more durable memory storage. Thus, the mask may then have little effect on the processing of microexpressions under the condition of the METT paradigm. Consequently, the performance under the two conditions showed no significant difference when the duration of the microexpressions was longer. The simple effect analysis showed that the two conditions were different only after a short exposure (40 ms) when there had been no extensive practising (in Experiment 1). When the extent of practice was increased (in Experiment 2), the difference between the two conditions persisted until 160 ms, suggesting that adding two neutral images, one before and one after the microexpression, was necessary when the duration was short. Thus, for the purpose of testing the ability to recognize microexpressions with a duration of less than 200 ms, the METT paradigm was appropriate because it was more sensitive to the change of duration which was the only difference between microexpressions and macroexpressions (it also had a wider range of accuracy).

The ability to identify microexpressions is related to the detection of deception. The main aim of microexpression studies is to find indicators of deception via microexpressions. Unfortunately, evidence about the link between microexpressions and deception is far from conclusive. However, microexpressions may be the most promising approach to detecting deception (Ekman, 2009). According to Weinberger (2010), the Transportation Security Administration in the USA has already employed a technique called screening passengers by observation techniques (SPOT) which is largely based on the findings from microexpression research. The U.S. Department of Defense has funded David MASU-MOTO, a longtime collaborator with Paul EKMAN, in his work on microexpressions, for what he calls "behavior-detection techniques" (Mervis, 2009). Now there are at least 3000 behavior detection officers deployed at 161 airports in USA (Lord, 2010). Frank et al. (2009) pointed out that there is a physiological basis for microexpressions: a pyramidal motor system drives voluntary facial actions and an extrapyramidal motor system drives the more involuntary and emotional facial actions [which can also be viewed as the physiological basis of the Darwin's inhibition hypothesis (Porter and ten Brinke, 2008)]. Thus, it is reasonable to regard the analysis of microexpressions as a useful and promising tool for detecting deception.

There has been some debate and criticism about microexpression analysis and its applications (Committee on Science, Space and Technology, 2011). First, many scientists have argued that microexpressions and their applications have not been subjected to controlled scientific tests (Lord, 2010; Vrij et al., 2010; Weinberger, 2010). Empirical studies are needed to establish the validation for linking microexpressions to deception. Also, the application of microexpressions to airport security is not very effective as less than 1% of suspects have subsequently been arrested (Weinberger, 2010). An appropriate attitude to microexpressions may be similar to that proposed by Porter and ten Brinke (2010), who concluded that nonverbal cues can only assist investigators to detect deception.

Many aspects of microexpressions need to be elucidated in the future including the lower limit, individual differences in expression and recognition of microexpressions (Bond and DePaulo, 2008; O'Sullivan et al., 2009; Wang and Fu, 2009; Warren et al., 2009), effective methods of training and the retention of training effects (Hurley, 2010; Matsumoto and Hwang, 2011), and automatic brief facial expression analysis systems (Polikovsky et al., 2010; Wu et al., 2010). As for individual differences, in groups closely related to deception detection, such as crime interrogators, national security personnel, visa interviewers, sales personnel, negotiators, and mental health professionals, the expression and recognition of microexpressions might not be the same as for other people. While microexpressions have some valuable applications in the field of security, they may also have applications in healthcare and forensic contexts (Porter et al., 2009). To use microexpressions widely, it is important to design and develop an automatic brief facial expression analysis system in the field of computer vision to aid trained or untrained people to detect microexpressions and improve hit rates. The questions and debates about microexpressions can be solved by conducting much more empirical research which will fill the gap between knowledge (production features, dynamic features, recognition of microexpressions filmed in real life situations, etc.) and applications (e.g. aviation security), and establish a more stable connection between microexpressions and deception (the main purpose of studies on microexpressions).

In conclusion, this study explored the upper limit of duration of microexpressions and had two major findings. Firstly, to some degree, a short training program can improve lay individuals' ability to recognize microexpressions. Secondly, the accuracy of recognition of microexpressions is a function of the duration of the expressions and reaches a turning point at 200 ms (perhaps less than 200 ms) and then levels off, suggesting that the proper upper limit of duration of microexpressions may be around 1/5 of a second. Much more research is needed to move towards a more complete understanding of microexpressions.

Acknowledgements

The authors wish to express sincere appreciation to Dr. Bo WANG (Department of Psychology, Central University of Finance and Economics, Beijing, China), Ke-ren LI SHEN, and Christopher KAUSCH (Jacobs University Bremen, Germany) for their assistance with English language editing.

References

- Bond, C.F.Jr., DePaulo, B.M., 2008. Individual differences in judging deception: accuracy and bias. *Psychol. Bull.*, 134(4):477-492. [doi:10.1037/0033-2909.134.4.477]
- Breitmeyer, B., Ogmen, H., 2006. Visual Masking: Time Slices Through Conscious and Unconscious Vision. Oxford University Press, New York, USA.
- Clark, T., Winkielman, P., McIntosh, D., 2008. Autism and the extraction of emotion from briefly presented facial expressions: stumbling at the first step of empathy. *Emotion*, 8(6):803-809. [doi:10.1037/a0014124]
- Committee on Science, Space and Technology, 2011. Behavioral Science and Security: Evaluating TSA's SPOT Program. Available from http://democrats.science.house. gov/hearing/behavioral-science-and-security-evaluatingtsa%E2%80%99s-spot-program [Accessed on June 1, 2011].
- Craik, F.I.M., Lockhart, R.S., 1972. Levels of processing: a framework for memory research. *J. Verb. Learn. Verb. Behav.*, **11**(6):671-684. [doi:10.1016/S0022-5371(72) 80001-X]
- Ekman, P., 1972. Universals and Cultural Differences in Facial

Expressions of Emotion. *In*: Cole, J. (Ed.), Nebraska Symposium on Motivation. University of Nebraska Press, Lincoln, USA, Vol. 19, p.207-283.

- Ekman, P., 2001. Telling Lies: Clues to Deceit in the Marketplace, Marriage, and Politics, 3rd Ed. W.W. Norton, New York, USA.
- Ekman, P., 2003a. Darwin, deception, and facial expression. *Ann. N. Y. Acad. Sci.*, **1000**(1):205-221. [doi:10.1196/ annals.1280.010]
- Ekman, P., 2003b. Emotions Revealed: Recognizing Faces and Feelings to Improve Communication and Emotional Life. Times Books, New York, USA.
- Ekman, P., 2003c. MicroExpression Training Tool (METT). Available from http://www.paulekman.com/micros [Accessed on June 1, 2011].
- Ekman, P., 2009. Lie Catching and Microexpressions. *In*: Martin, C. (Ed.), The Philosophy of Deception. Oxford University Press, New York, USA, p.118-133. [doi:10. 1093/acprof:oso/9780195327939.003.0008]
- Ekman, P., Friesen, W., 1969. Nonverbal leakage and clues to deception. *Psychiatry*, **32**(1):88-106.
- Ekman, P., Friesen, W., 1974. Nonverbal Behavior and Psychopathology. *In*: Friedman, R.J., Katz, H.M. (Eds.), The Psychology of Depression: Contemporary Theory and Research. Wiley, New York, p.203-224.
- Ekman, P., Friesen, W.V., 1975. Unmasking the Face. Prentice Hall, New Jersey, USA.
- Ekman, P., Rosenberg, E.L., 2005. What the Face Reveals: Basic and Applied Studies of Spontaneous Expression Using the Facial Action Coding System (FACS). Oxford University Press, New York, USA.
- Ekman, P., Brattesani, K., O'Sullivan, M., Friesen, W., 1979. Does image size affect judgments of the face? *J. Nonverb. Behav.*, 4(1):57-61. [doi:10.1007/BF00986913]
- Ekman, P., Rolls, E., Perrett, D., Ellis, H., 1992. Facial expressions of emotion: an old controversy and new findings: discussion. *Philos. Trans. R. Soc. Lond. B Biol. Sci.*, **335**(1273):63-69. [doi:10.1098/rstb.1992.0008]
- Frank, M.G., Maccario, C.J., Govindaraju, V., 2009. Behavior and Security. *In*: Paul Seidenstat, F.X.S. (Ed.), Protecting Airline Passengers in the Age of Terrorism. Greenwood Pub Group, Santa Barbara, California, p.86-106.
- Haggard, E.A., Isaacs, K.S., 1966. Micro-momentary Facial Expressions as Indicators of Ego Mechanisms in Psychotherapy. *In*: Gottschalk, L.A., Auerbach, A.H. (Eds.), Methods of Research in Psychotherapy. Appleton-Century-Crofts, New York, p.154-165.
- Hoffman, J., 2008. Exhibition: how faces share feelings. *Nature*, **452**(7186):413. [doi:10.1038/452413a]
- Hurley, C.M., 2010. The Effects of Motivation and Training Format on the Ability to Detect Hidden Emotions. PhD Thesis, State University of New York at Buffalo, New York, USA.
- Kanade, T., Tian, Y., Cohn, J., 2000. Comprehensive Database for Facial Expression Analysis. Fourth IEEE International Conference on Automatic Face and Gesture Recognition

(FG'00). Grenoble, France, p.484-490.

- Lord, S.M., 2010. Aviation Security: Efforts to Validate TSA's Passenger Screening Behavior Detection Program Underway, but Opportunities Exist to Strengthen Validation and Address Operational Challenges. DIANE Publishing Co., PA, USA.
- Matsumoto, D., Hwang, H., 2011. Evidence for training the ability to read microexpressions of emotion. *Motiv. Emot.*, 35(2):181-191. [doi:10.1007/s11031-011-9212-2]
- Matsumoto, D., LeRoux, J., Wilson-Cohn, C., Raroque, J., Kooken, K., Ekman, P., Yrizarry, N., Lovewinger, S., Uchida, H., Yee, A., *et al.*, 2000. A new test to measure emotion recognition ability: Matsumoto and Ekman's Japanese and Caucasian Brief Affect Recognition Test (JACBART). *J. Nonverb. Behav.*, 24(3):179-209. [doi:10. 1023/A:1006668120583]
- McAndrew, F.T., 1986. A cross-cultural study of recognition thresholds for facial expressions of emotion. J. Cross-Cult. Psychol., 17(2):211-224. [doi:10.1177/0022 002186017002005]
- Mervis, J., 2009. DOD funds new views on conflict with its first Minerva grants. *Science*, **323**(5914):576-577. [doi:10.1126/science.323.5914.576]
- Metzinger, T., 2006. Exposing lies. *Sci. Am. Mind*, **17**(5): 32-37. [doi:10.1038/scientificamericanmind1006-32]
- O'Sullivan, M., Frank, M., Hurley, C., Tiwana, J., 2009. Police lie detection accuracy: the effect of lie scenario. *Law Hum. Behav.*, 33(6):530-538. [doi:10.1007/s10979-008-9166-4]
- Polikovsky, S., Kameda, Y., Ohta, Y., 2010. Facial Microexpressions Recognition Using High Speed Camera and 3D-Gradient Descriptor. 3rd International Conference on

Crime Detection and Prevention (ICDP 2009). London, UK, p.1-6. [doi:10.1049/ic.2009.0244]

- Porter, S., ten Brinke, L., 2008. Reading between the lies. *Psychol. Sci.*, **19**(5):508-514. [doi:10.1111/j.1467-9280. 2008.02116.x]
- Porter, S., ten Brinke, L., 2010. The truth about lies: what works in detecting high stakes deception? *Leg. Criminol. Psychol.*, **15**(1):57-75. [doi:10.1348/135532509X433151]
- Porter, S., Juodis, M., ten Brinke, L., Klein, R., Wilson, K., 2009. Evaluation of the effectiveness of a brief deception detection training program. J. Forensic Psychiatry Psychol., 21(1):66-76. [doi:10.1080/14789940903174246]
- Schubert, S., 2006. A look tells all. *Sci. Am. Mind*, **17**(5):26-31. [doi:10.1038/scientificamericanmind1006-26]
- Vrij, A., Granhag, P.A., Porter, S., 2010. Pitfalls and opportunities in nonverbal and verbal lie detection. *Psychol. Sci. Public Interest*, **11**(3):89-121. [doi:10.1177/15291006 10390861]
- Wang, B., Fu, X., 2009. Gender difference in the effect of daytime sleep on declarative memory for pictures. J. *Zhejiang Univ.-Sci. B*, **10**(7):536-546. [doi:10.1631/jzus. B0820384]
- Warren, G., Schertler, E., Bull, P., 2009. Detecting deception from emotional and unemotional cues. J. Nonverb. Behav., 33(1):59-69. [doi:10.1007/s10919-008-0057-7]
- Weinberger, S., 2010. Airport security: intent to deceive? *Nature*, **465**(7297):412-415. [doi:10.1038/465412a]
- Wu, Q., Shen, X., Fu, X., 2010. Micro-expression and its applications. *Adv. Psychol. Sci.*, 18(9):1359-1368 (in Chinese).

2010 JCR of Thomson Reuters for JZUS-A and JZUS-B

ISI We	eb of Knowledge [™]								
Journa	al Citation Reports®								
	E 2 HELP						20	10 JCR Scie	nce Editio
🖾 Jou	rnal: Journal of Zhejiang Un	iversity-SCIE	NCE A						
					5-Year				
Mark	Journal Title	ISSN	Total Cites	Impact Factor	Impact Factor	Immediacy Index	Citable Items	Cited Half-life	Citing Half-life
	J ZHEJIANG UNIV-SC A	1673-565X	442	0.322		0.050	120	<u>3.7</u>	7.1
🗘 Jou	rnal: Journal of Zhejiang Un	iversity-SCIE	NCE B		5-Year				
Mark	Journal Title	ISSN	Total Cites	Impact Factor	Impact Factor	Immediacy Index	Citable Items	Cited Half-life	Citing Half-life
	J ZHEJIANG UNIV-SC B	1673-1581	770	1.027		0.137	124	3.5	7.5